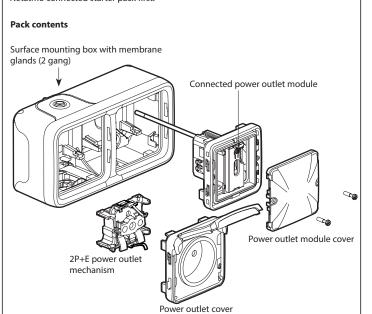


This pack is a connected accessory which requires you to buy and install the Plexo with Netatmo connected starter pack first.



As fety instructions
This product should be installed in compliance with installation rules, preferably by a qualified electrician. Incorrect installation and/or incorrect use can lead to risk of electric shock or fire. Before carrying out the installation, read the instructions and take account of the product's specific mounting location.
Do not open up, dismantle, alter or modify the device except where specifically required to do so by the instructions. All Legardand products must be opened and repaired exclusively by personnel trained and approved by Legrand. Any unauthorised opening or repair completely cancels all liabilities and the rights to replacement and guarantees. Use only Legrand brand accessories.

1 Necessary safety precautions



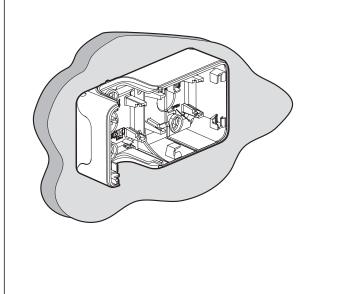
Remove the existing power outlet



Make sure that the power is off before continuing with the installation.

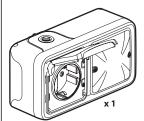
(2) Install the power outlet and the connected power outlet module



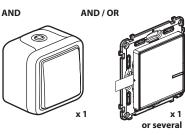


Before you start: wiring precautions

To control a **power outlet**, only use the products:



Connected power outlet



Wireless switch



Wireless switches 1gang or 2 gang for all control points (not included in this pack)

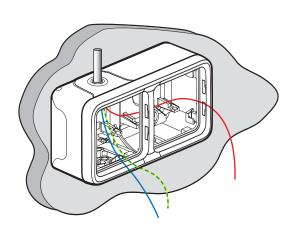
x 1

Do not use: a connected switch (with dimmer option) to control a connected power outlet or a traditional power outlet.

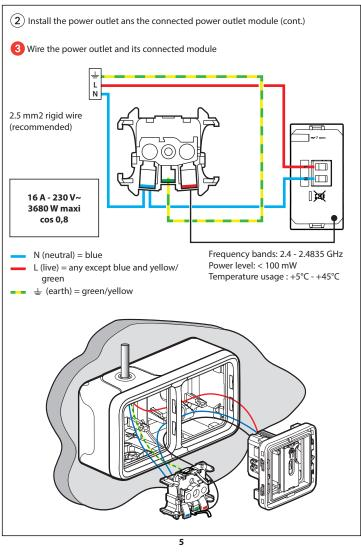
2

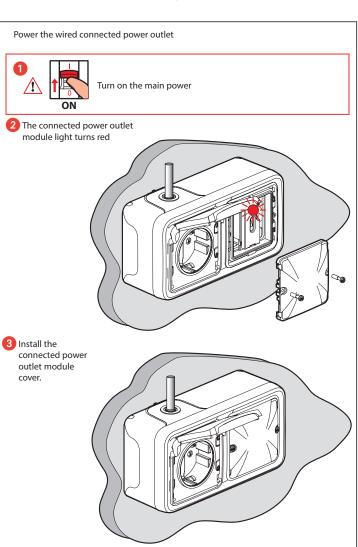
(2) Install the power outlet and the connected power outlet module (cont.)

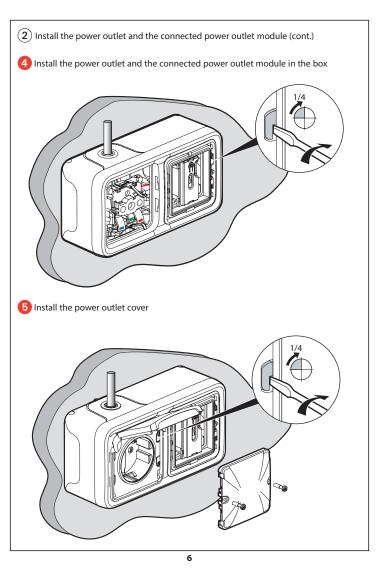
2 Install the membrane glands, the wires and fix the cover plate



The electrical protection must be 16 A







- 4 To add a connected product to your connected installation, you should follow the instructions:
- in the user guide in your connected starter pack
- in the Legrand Home + Control application (Settings/Add a new product section)
- or consult the user manual on legrand.fr



LEGRAND - Pro and Consumer Service - BP 30076 87002 LIMOGES CEDEX FRANCE • www.legrand.com

SIMPLIFIED **EU** DECLARATION OF CONFORMITY

The undersigned,

Legrand

declares that the radio-electric equipment referred to in these instructions complies with directive 2014/53/EU.

The full text of the EU declaration of conformity is available on the following website:

www.legrandoc.com