
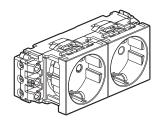


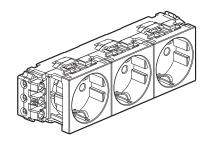
# Mosaic™

#### Cat. No(s): 0 776 01/02/03/04/11/12/13/14/21/22/23/24

# Socket for DLP trunking, monting with support German standard







0 776 01 0 776 02 0 776 03

# 1. DESCRIPTION

Socket outlets with shutters, with connection at both sides, for mounting on DLP trunking in conjunction with supports. Install one socket by support frame.

#### 2. RANGE

#### 2 P+E socket outlets - 2 modules

○White	0 776 01
● Red	0 776 11
Red tamperproof	0 776 21

#### 2 x 2 P+E socket outlets - 4 modules

○White	0 776 02
Red	0 776 12
Red tamperproof	0 776 22

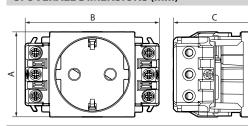
#### 3 x 2 P+E socket outlets - 6 modules

○ White ■ Red	0 776 03 0 776 13
Red tamperproof	0 776 23

#### 2 x 2 P+E socket outlets - 8 modules



# 3. OVERALL DIMENSIONS (mm)



Catalogue numbers	Α	В	С
0 776 01/11/21	45	71	44
0 776 02/12/22	45	116	44
0 776 03/13/23	45	161	44
0 776 04/14/24	45	206	44

#### 4. CONNECTION

Type of terminals: with screws Number of terminals: 6 Terminal capacity: 2 x 2.5 mm<sup>2</sup> Stripping length: 10 mm

# **5. TECHNICAL CHARACTERISTICS**

#### ■ 5.1 Mechanical characteristics

Impact tests: IK 04

Protection against solid bodies and liquids: IP 40

#### ■ 5.2 Material characteristics

Base: ABS Cover plate: PC Halogen free UV resistant

Self-extinguishing:

- +850° C / 30 s for insulating parts holding live parts in place
- $+650^{\circ}$  C / 30 s for other parts made of insulating materials.

# ■ 5.3 Electrical characteristics

Voltage: 250 V~ Current:16 A

#### ■ 5.4 Climatic characteristics

Storage and use temperature: -  $15^{\circ}$  C to +  $70^{\circ}$  C

# 6. MAINTENANCE

Surface cleaning with a cloth.

Do not use: acetone, tar remover, trichloroethylene.

**Caution:** A preliminary test should be carried out if other specific cleaning products are to be used.

# Mosaic<sup>™</sup> Socket for DLP trunking, monting with support German standard

#### 7. ACCESSORIES **Tamperproof insert** Fixes directly onto the 2P+E plug of 0 502 99 the appliance to be connected to the tamperproof socket **Cable end fitting** Prevents tension on the connection between 0 898 07 the wire and socket if the cable is pulled. Supports 85 mm 65 mm 2 modules 0 109 52 0 109 92 4 modules 0 109 54 0 109 94 6 modules 0 109 56 0 109 96 8 modules 0 109 58 0 109 98

# 8. STANDARDS AND APPROVALS

Compliance with standards of installation and manufacturing. Refer to e. catalogue.